Evaluation of in-vitro anti-inflammatory activity of different extracts of Carica papaya leaves

TRNS Kumari, TD Kumari, MA Siriwardhene, WJABN Jayasuriya, HMDR Herath
Department of Pharmacy and Pharmaceutical Sciences, Faculty of Allied Health Sciences, University of Sri Jayewardenepura, Sri Lanka.

Introduction



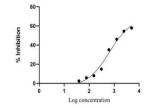
Carica papaya L. is a perennial large herbaceous plant and belongs to the family Caricaceae. The plant exhibits many medicinal properties such as anti-inflammatory, anti-cancer, anti-thrombolytic, anti-microbial and antioxidant.

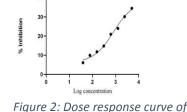
According to the findings of previous studies, *Carica papaya L.* leaves are rich with several phytochemicals such as alkaloids, flavonoids, tannins, phenols, glycosides including cardiac glycosides and saponins. This study was conducted to identify the activity of different extracts of *Carica papaya* L. leaves against inflammatory conditions using *in-vitro* methods.

Methodology

- Fresh mature leaves of *Carica papaya L.* were collected from home gardens of Ihala Egalla, Egalla Grama seva division in Kurunegala district, Sri Lanka.
- Two extracts were prepared; ethanol and aqueous.
- Ethanol extract was obtained by maceration of air-dried leaves (14 days) with 95% ethanol for 72 hours at room temperature and evaporation of the solvent.
- Aqueous extract was obtained from crushing of fresh leaves (900g) with 300ml of distilled water. A part of the filtered aqueous extract was freeze dried.
- Remaining part of the aqueous extract was subjected to sequential fractionation. The resulted hexane, dichloromethane, ethyl-acetate and residual aqueous fractions were evaporated using a rotary vacuum evaporator.
- The extracts were assessed for *in-vitro* anti-inflammatory activity using egg albumin denaturation assay using Diclofenac sodium as the reference drug.
- All the tests were triplicated.

Results





ethanol extract

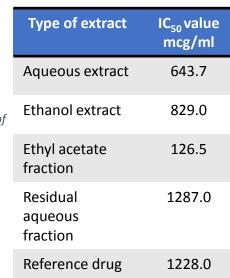


Figure 1: Dose response curve of aqueous extract

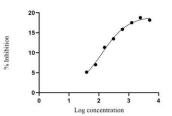


Figure 3: Dose response curve of

ethyl acetate fraction



The IC ₅₀ values of aqueous and ethanol extracts of Carica papaya L. leaves were le	ess than
the IC ₅₀ value of the reference drug. Among the fractions of the aqueous extract, of	only the
fractions; ethyl acetate (IC ₅₀ =126.5 mcg/ml) and residual aqueous fraction (IC ₅₀	__ 1287.0
mcg/ml) showed in-vitro anti-inflammatory activity. No anti-inflammatory activ	ity was
observed with the hexane and dichloromethane fractions.	

Conclusions

The aqueous extract of *C. papaya* leaves possessed higher *in-vitro* anti-inflammatory activity than the ethanol extract. Moreover, the activity was highly retained in the ethyl acetate fraction of aqueous extract of *Carica papaya L.* leaves.

